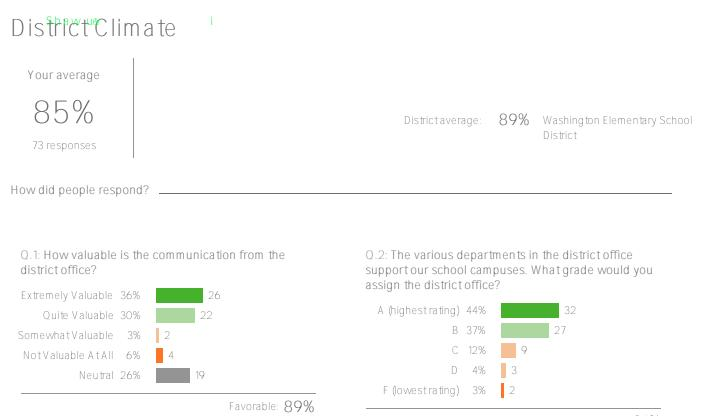
Summary

Topic Description	Results	Comparison
A cademic preparation	94%	96% Washington Elementary School District
District Climate	85%	89% Waspington Elementary School District
Parentengagement	96%	97% WaskrigttonrEi卵etらyentary School DDisttrictt
Safety and behavior	86%	85% Waspington Elementary School District

School Fit

Families' perceptions of how well a school matches their child's developmental n-t

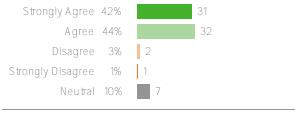


Favorable: 81%

Parentengagement

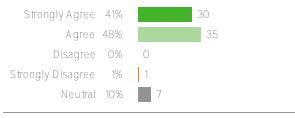


 $\ensuremath{\mathbb{Q}}\xspace.1$: I am kept informed about my child's grades and academic progress.



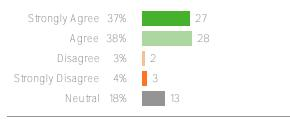
Favorable: 95%

Q.3: My child's teachers are available to discuss my child's learning needs with me.



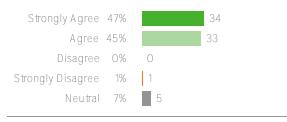
Favorable: 98%

Q.5: I feel that the feedback from students and community are valued and considered in decision making.



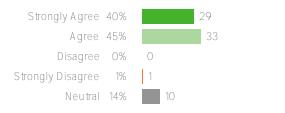
Favorable: 92%

Q.2: I am kept informed about activities like after school programs, parent workshops and other events.



Favorable: 99%

Q.4: I know how to get involved in my child's education.



Favorable: 98%

Safety and behavior

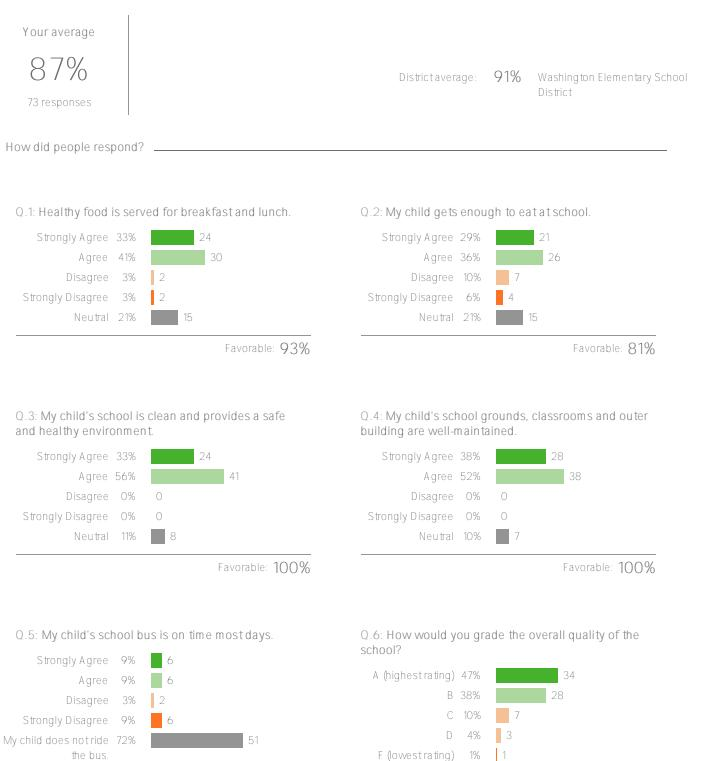
Your average



District average: 85% Washington Elem

School Fit

School operations



Favorable: 60%

Favorable: 85%

Social Awareness

Your average



District average: 96% Washington Elementary School District

How did people respond?

Q.1: Adults in this school are good examples of how we should treat each other (like respect, responsibility, and fairness).

Strongly Agree

Favorable: 92%

Student support

Youraver

Supportive Relationships

Your average



District average: 96% Washington Elementary School District

How did people respond?

Q.1: The school staff are available to talk to me.

Strongly Agree 41%

Favorable: 94%

Background Questions

How did people respond?